

LEO Alaska Webinar Spring 2023 Climate Review and Summer 2023 Outlook

Rick Thoman

Alaska Center for Climate Assessment and Policy
University of Alaska Fairbanks



Spring 2023 Alaska Weather & Climate Highlights

Utgiagvik daily record high temperatures March 7 (31F) and May 14 (40F)

Kotzebue March repeated blizzards → state disaster declaration

Tanana April average temperature 14.6F, lowest since 1924.

Nome April 8: -30F, tied all-time monthly low temperature



Circle City May 13: severe ice iam flooding



Sea Ice persisted near St.

Matthew Island through

May first time since 2013

Bethel May 18: Kuskokwim River break-up, latest since 2013



Glennallen May 30-31 extreme 2 to 4 inches rainfall

Anchorage record deep mid-April snowpack



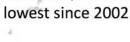
Haines 45 inches of snow first half of March



Sitka May 18: 82F tied monthly record high temperature

Cold Bay March 5th 2.98 inches rain, all-time March record



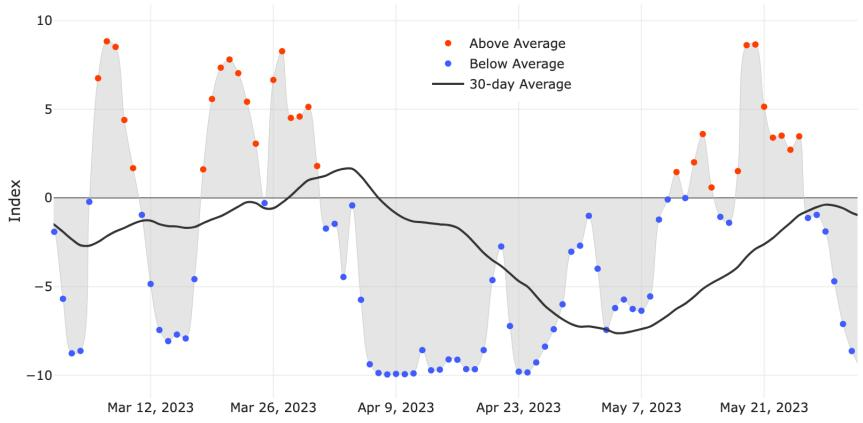






Alaska Daily Temperature Index

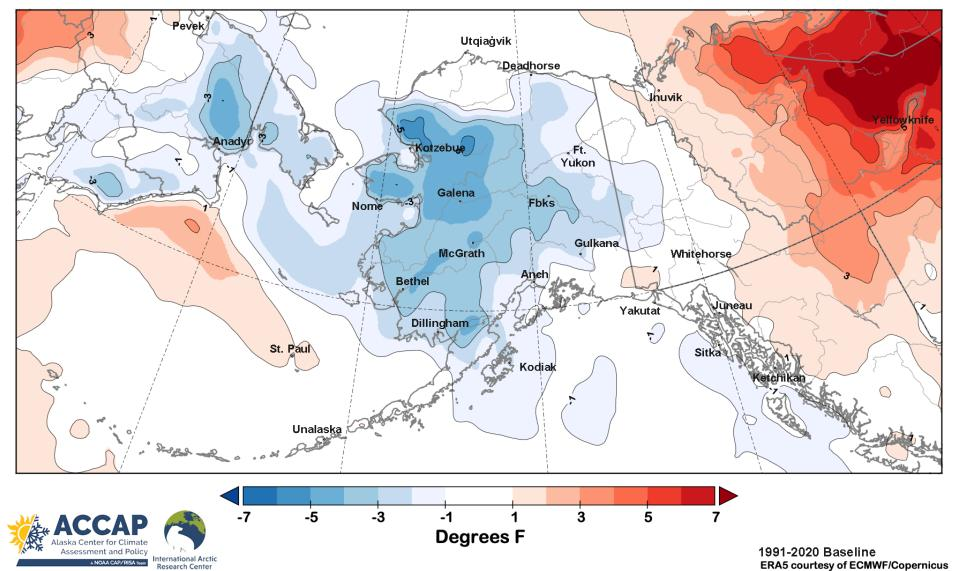
Alaska Statewide Temperature Index March 1 to May 31, 2023





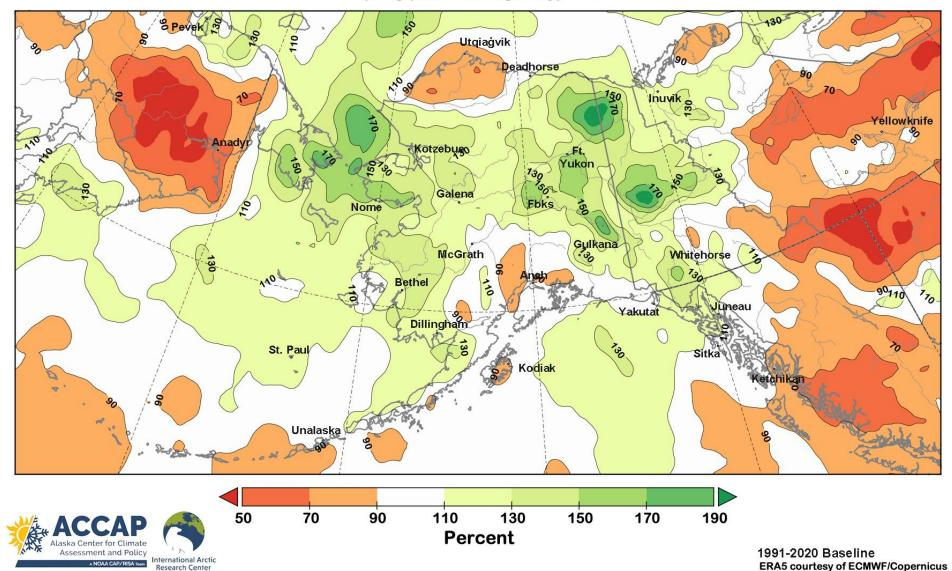
Average Temperature: Departure from Normal

Spring (March through May) 2023



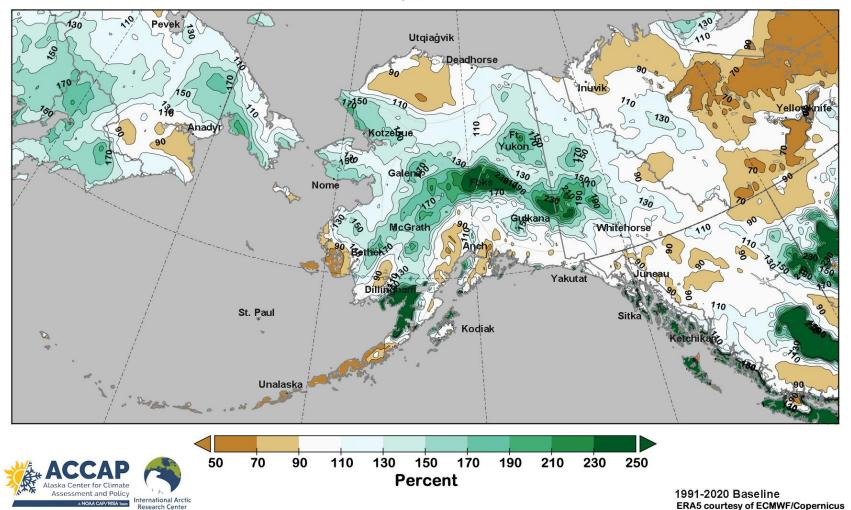
Total Precipitation: Percent of Normal

Spring (March through May) 2023

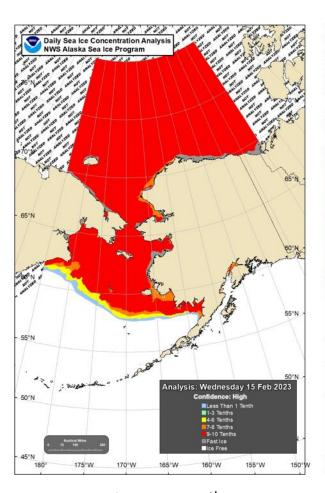


Spring Snowpack

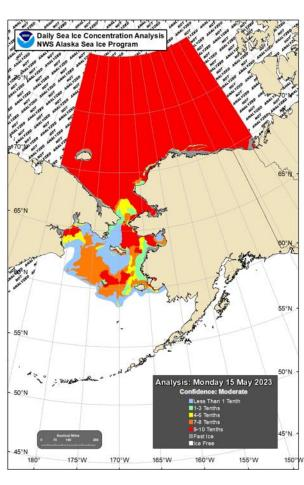
Snowpack: Snow Water Equivalent: Percent of Median
April 2023



Alaska Ice Extent: Spring 2023



SECOND SECURITY SECURITY SECURITY Daily Sea Ice Concentration Analys Analysis: Sunday 02 Apr 2023 45°N



February 15th Highest extent

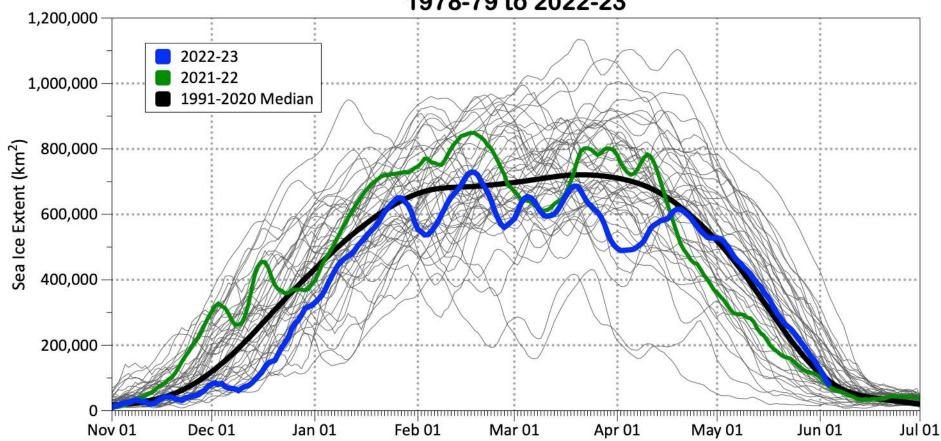
April 2nd
Ice in retreat

May 15th
"Swiss Cheese" melt



Bering Sea Ice Extent

Bering Sea Daily Ice Extent 1978-79 to 2022-23



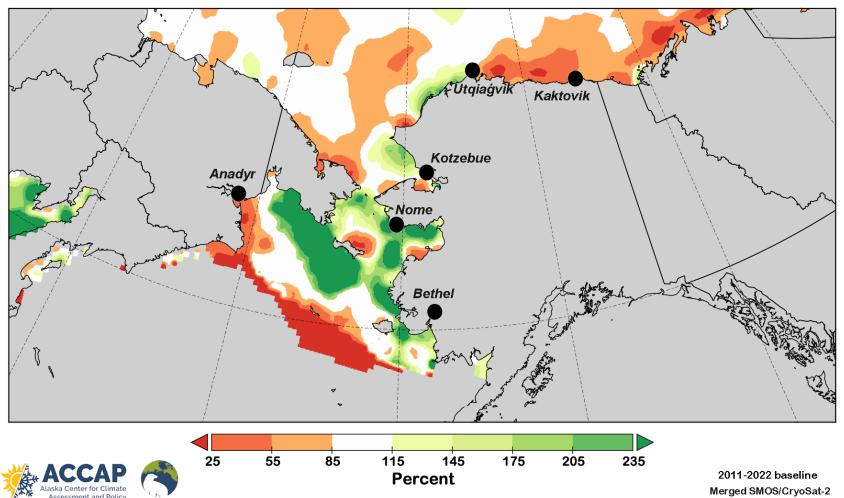


Data source: NSIDC Sea Ice Index, Version 3 Updated through June 4, 2023

End of March Sea Ice Thickness

Sea Ice Thickness: Percent of Median

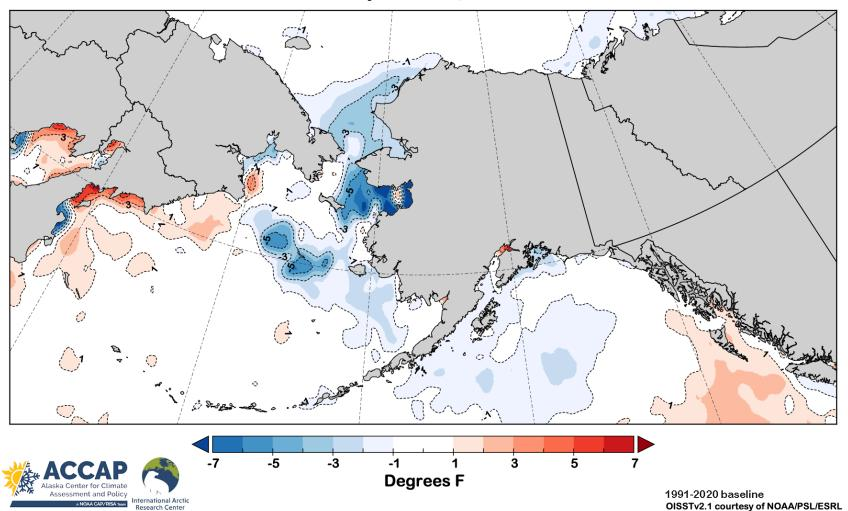
March 25-31, 2023



Ocean Surface Temperatures

Sea Surface Temperature Departure from Normal

May 29 to June 4, 2023

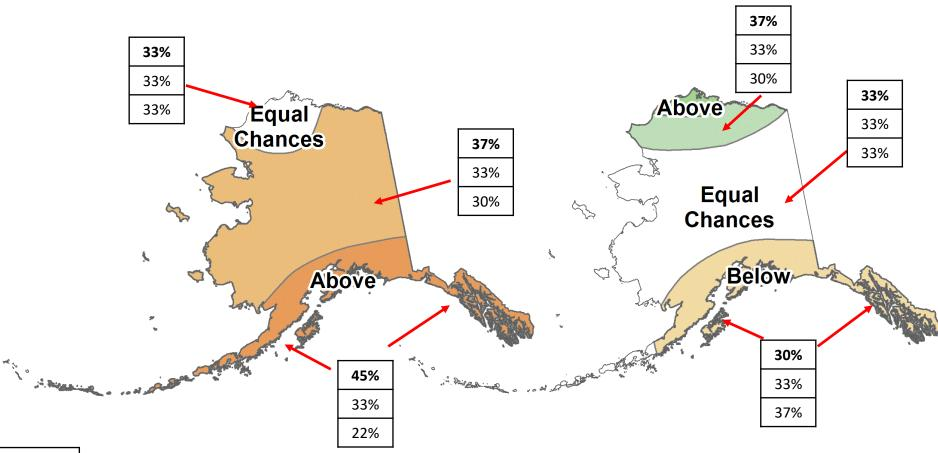


Current Wildfire Situation





CPC June-August 2023 Outlook



Above%
Normal%
Below%

Average Temperature Outlook

Total Precipitation Outlook

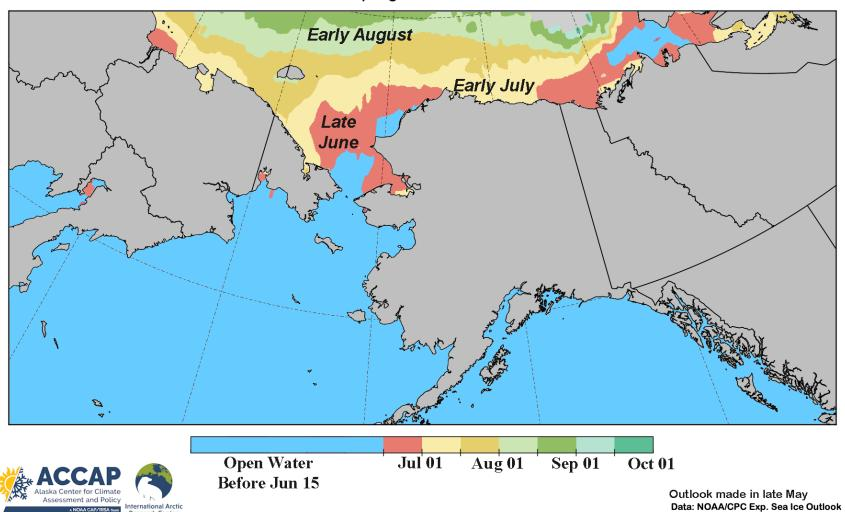






Sea Ice Break-up Outlook

First Date Open Water (Sea Ice Concentration 15% or Less)
Spring/Summer 2023



Data: NOAA/Climate Prediction Center Exp. Sea Ice Outlook

Thanks very much



